UTLER COUNTY ELDERLY SERVICES PROGRAM

BCESP

Helping older adults maintain their independence in Butler County

> ANNUAL REPORT 2004

TABLE OF CONTENTS

Message from the BCCES Board President	2
Commissioners/Butler County Citizens for Elderly Services, Inc.	3
Butler County Elderly Services Program	4
Participant Profile	5
Participant Profile by Percentages - Pie Charts	6,7
Utilization of Funds	8
Percentage of Expense Breakdown	9
Participants Served by Township	10
Disenrollment Outcomes/BCESP Census 2004	11
Service Providers	12

A MESSAGE FROM THE BCCES BOARD PRESIDENT

On behalf of the Butler County Citizens for Elderly Services (BCCES), it is my pleasure to present the Annual Report for 2004.

This year proved to be another challenging one for the Butler County Elderly Services Program. This was the third year of the five-year levy cycle and enrollment continued to be at an all time high. We began the year with around 375 clients on the waiting list and ended the year with almost twice that many. A waiting list for home delivered meals was a reality in late summer, which is also the time we were forced to close enrollment in homecare and home delivered meal services. As you can see, the demand for services provided through the Butler County Elderly Services Program continues to grow, as does the aging population.

According to the Ohio Long-Term Care Research Project conducted by the Scripps Gerontology Center, Ohio has one of the largest aging populations in the United States. The 60+ population represents 17.3% of the total population in the State of Ohio. In Butler County, over 14% of the population is 60+, and by 2020 it is projected to increase by 74%!

Our work is cut out for us in the years ahead. We must begin looking at enrollment criteria and additional ways to increase our revenue in order to keep up with the demand and prepare ourselves for future growth in our Butler County communities.

In spite of the waiting list, you will see that we were able to serve 3,009 clients in Butler County in 2004. (This was a decrease of 340 clients from the previous year.) The average age of an ESP client on the program continued to be 79 years of age, with 74% having severe disabilities. The average monthly income of our client was \$1,419, and Homemaker Services and Home Delivered Meals continued to consume the greatest percentage of the funding.

The BCCES Board would like to once again thank the dedicated staff, as well as the service provider network. We appreciate all of their support and hard work. We remain equally grateful to the taxpayers and Butler County Commissioners who continue to support us in our efforts. Our Butler County community is counting on us to provide the best possible care and quality services to our aging population now and in the future. We remain committed and don't plan to let them down.

Ralph Connor, President Butler County Citizens for Elderly Services, Inc.

BUTLER COUNTY COMMISSIONERS

Michael A. Fox Charles Furmon Gregory V. Jolivette

Derek Conklin, Administrator

BUTLER COUNTY CITIZENS FOR ELDERLY SERVICES, INC.

President Ralph Connor

Vice President Carol Bidwell

Treasurer Melvin Baker

Secretary Marlena Richards-Cox

Marilee Broscheid Fred DeBiasi Kathleen Dudley Dr. Jennifer M. Kinney Karen Lowery Janet Miller Lena Saylor Dr. James Scott Helen Smith Jim Weybright Al Zenz

BUTLER COUNTY ELDERLY SERVICES PROGRAM

The Butler County Elderly Services Program (BCESP), by providing in-home services, enables older adults to stay in their own homes, thereby retaining their independence and dignity. The provision of services at home will delay or prevent nursing home placement.

We can no longer afford to meet the long-term care needs of Butler County's older adults primarily through nursing home care at a cost of more than \$3,770 a month for each resident. The long-term care needs of many older adults are met by providing services for them in their homes at a cost of \$318 per month for each client.

Most older adults want to stay in their own homes and remain independent for as long as possible. Those in need of in-home services can stay in their own homes only if such services are readily available. The Butler County Elderly Services Program provides in-home services for eligible residents 60 years of age or older and also provides peace of mind for their families. The program includes a co-payment feature for those recipients who are able to contribute to the cost of the services based on established guidelines.

The Butler County Citizens for Elderly Services, Inc. (BCCES) continues to oversee the operation of the levy program. BCCES develops policy in the area of service provision, oversees budgets and works directly with Council on Aging of Southwestern Ohio (COASM), the designated Area Agency on Aging, to operate the program. COA provides a Client Management Information System, processes all billing (including client co-pays), provides quality monitoring and technical assistance, reporting, program planning and fiscal audit of all expenditures.

Four well-established Butler County non-profit agencies provide intake and case management for the Butler County Elderly Services Program: LifeSpan, Senior Citizens, Inc., Middletown Area Senior Citizens, Inc., and Oxford Senior Citizens, Inc. Other for profit and non-profit agencies perform a variety of in-home services needed by the older adults of Butler County.

BUTLER COUNTY ELDERLY SERVICES PROGRAM PARTICIPANT PROFILE

RACE			
Caucasian African-American	# 2,681 312	% 89 10	
Other Total	16 3,009	1 100	
GENDER			
Male Female Total	# 796 2,213 3,009	% 26 74 100	
PHYSICAL IMPAIRMENTS			
	#	%	
Low Disabilities	14	. 1	
Moderate Disabilitie	es 775	25	
Severe Disabilities	2,220	74	
Total	3,009	100	

HOUSEHOLD INCOME

Poverty Level %	#	%
At or below 100%	542	18
101% - 150%	1,071	36
151% - 200%	754	25
201% poverty or above	642	21
Total	3,009	100

AGE GROUPINGS

	#	%
Age 60-69	466	15
Age 70-79	1,022	34
Age 80-89	1,204	40
Age 90+	317	11
Total	3,009	100

AVERAGE AGE

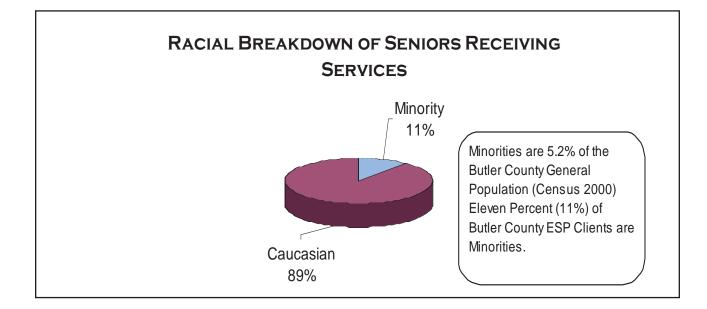
The average age of a Butler County ESP[™] client in 2004 was 79 years old.

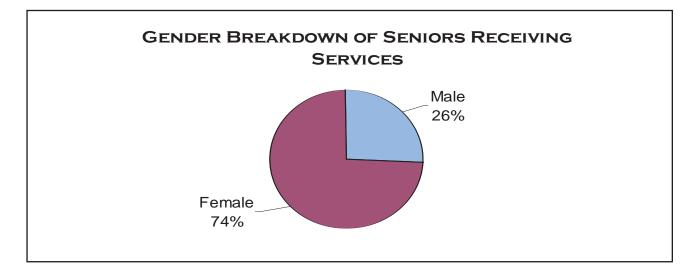
INCOME AND EXPENSES

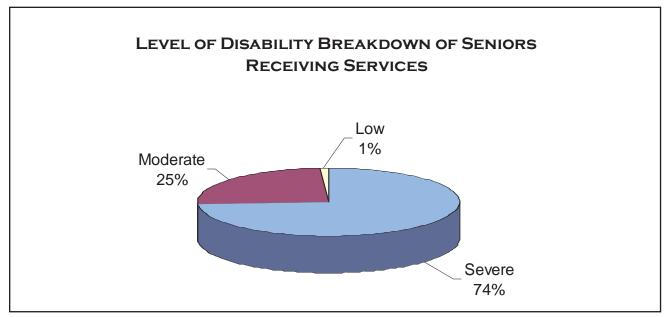
- 18% of the clients have a co-payment
- Average monthly income = \$1,419
- Average monthly out-of-pocket medical costs = \$274

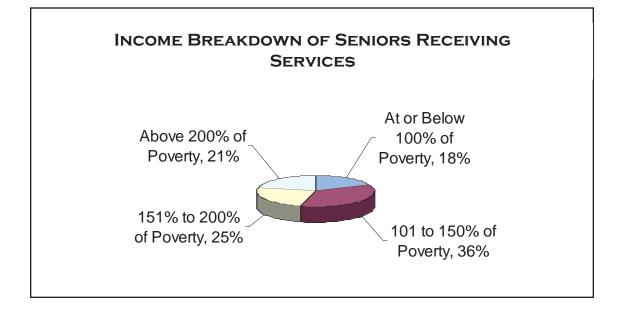
COST COMPARISONS

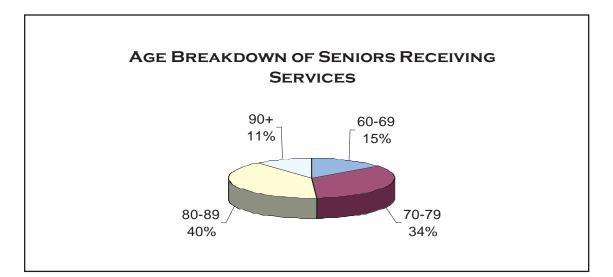
In 2004, ESP enabled 3,009 disabled Butler County residents to remain independent and live in their homes at an average monthly cost of \$318 compared to \$3,770 each month to live in a Medicaid nursing home.

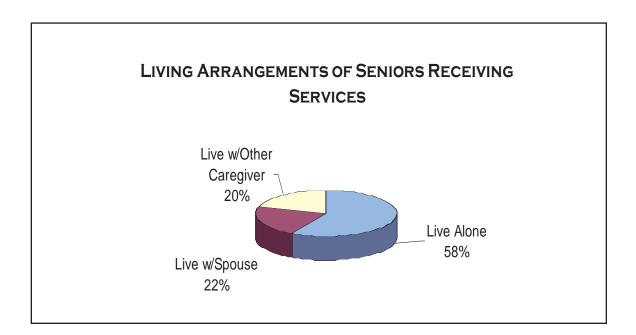












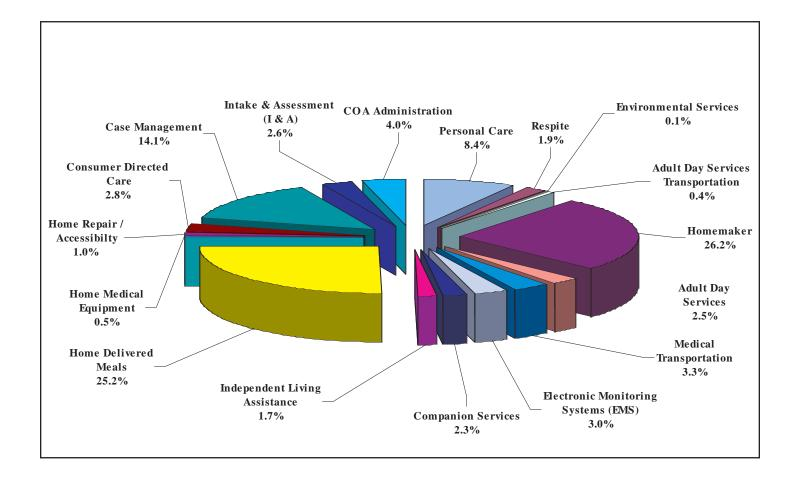
BUTLER COUNTY ELDERLY SERVICES PROGRAM UTILIZATION OF FUNDS

Total Clients Served: 3,009

Clients	Service Units	Expenses
431	30,961	\$ 758,237
1,284	101,868	2,371,002
72	7,412	173,587
70	4,905	228,933
33	18,586	39,591
547	16,358	297,746
1,267	12,091	270,035
188	10,322	212,635
310	6,181	150,145
1,840	383,930	2,279,532
360	695	44,910
27	79	6,360
162	193	88,373
70	N/A	252,410
3,009		1,272,965
		239,639
		364,444
		(569,880)
		(99,154)
		(155,925)
	431 1,284 72 70 33 547 1,267 188 310 1,840 360 27 162 70	ClientsUnits43130,9611,284101,868727,412704,9053318,58654716,3581,26712,09118810,3223106,1811,840383,930360695277916219370N/A

Total Levy \$ 8,225,585

BUTLER COUNTY ELDERLY SERVICES PROGRAM PERCENTAGE OF EXPENSE BREAKDOWN JANUARY 1 - DECEMBER 31, 2004



BUTLER COUNTY ELDERLY SERVICES PROGRAM PARTICIPANTS SERVED BY TOWNSHIP

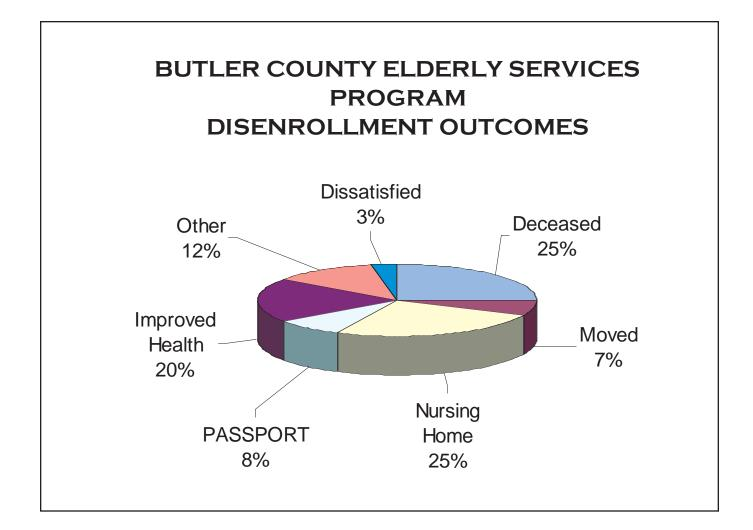
Fairfield City	253	Morgan Township	22
Fairfield Township	90	Oxford City	94
Hamilton City	996	Oxford Township	13
Hanover Township	40	Reily Township	11
Lemon Township	19	Ross Township	42
Liberty Township	66	St. Clair Township	49
Madison Township	39	Trenton City	86
Middletown City	889	Wayne Township	12
Milford Township	19	West Chester Township	192
Monroe City	58	Other	19

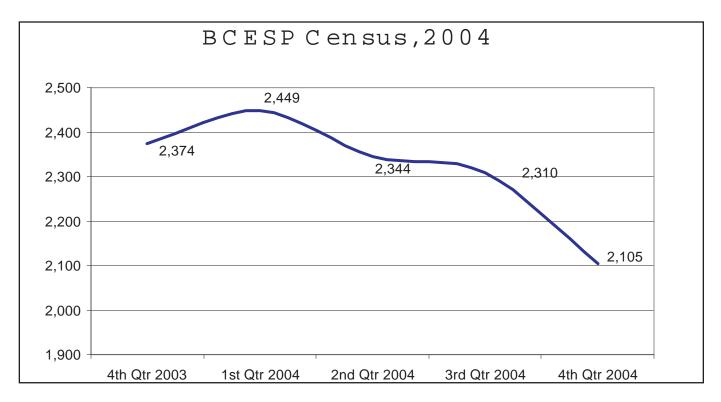
TOTAL PARTICIPANTS SERVED 3,009

Changing Profile of the ESP[™] Client

The client profile gives us a picture of an aging population, living longer, displaying increased disabilities and having a greater need for services. As health care costs continue to escalate, the Elderly Services ProgramSM must be prepared to meet the growing needs of our older adult population.

- Average out-of-pocket medical costs per ESP client for 2004 were \$274/month, an increase of 7% over the previous year.
- □ Over half (51%) of ESP clients were 80 years of age or older, an increase of 2% over the previous year.
- Over half (54%) of all ESP clients are at or below 150% of poverty, an increase of 6% over the previous year.
- Fifty-seven percent (57%) of ESP clients received personal care and/or homemaking services,
 61% received home delivered meals and 42% received electronic monitoring systems.
- □ Fifty-eight percent (58%) of ESP clients live alone, an increase of 6% over the previous year.





BUTLER COUNTY ELDERLY SERVICES PROGRAM SERVICE PROVIDERS

Acare Home Health Adult Care Enterprises Adult Day Services @ Butler County Care Facility Advanced Medical Equipment Alan W. Arend Algo Termite & Pest Control All Gone Termite & Pest Control Almost Family Alternative Home Care & Staffing, Inc. American Nursing Care, Inc. - Cincinnati American Nursing Care, Inc. - Dayton American Ramp Systems **Bathblest Renovations** Bernens Medical and Pharmacy Black Stone healthcare CareView Home Health Caring Hearts Home Health Care, Inc. Catholic Social Services of Southwestern Ohio **Colonial Community Services** Comfort Keepers #123 Comfort Keepers #200 Comfort Keepers #224 Comprehensive Home Health Care Services **Deaconess Lifeline** Edenview Emerson Heating & Cooling Company Empowering Services II, Inc. Envision Home Care Alternatives, Inc.

First Medical Formula Exterminators, Inc. Frosty's Chauffeur Service Guardian Medical Monitoring, Inc. Handy Household Helpers High Quality Staffing LLC Home Care Network Home Care Providers Home First Non-Medical Home Helpers Home Instead Senior Care Homeowner Solutions, LLC House Mates Interim Health Care of Cincinnati, Inc. Intrepid USA Healthcare Services Jewish Family Service of the Cincinnati Area Judson Care Center, Inc. Lifeline Systems, Inc. LifeSpan Home Care LifeSphere LifeSphere Home Health Services McKnight Terrace Lifeline Meda-Care Transportation, Inc. Medic One Mercy Lifeline Mercy Lifeline Cincinnati Middletown Area Senior Citizens, Inc. Milt's Termite & Pest Control Mullaney's Pharmacy and Home Healthcare

Nerswick Home Services, LLC Northwest Elder Care LLC Nurses Care, Inc. Otterbein Lebanon Adult Day Service Oxford Senior Citizens, Inc. Personal Touch Home Care Of Ohio, Inc. Response Ability Systems, Inc. Responselink of Cincinnati Rural Metro of NE Ohio S. P. Contracting, LLC Safeway Safety Step, Inc. Select Health Systems Senior Citizens, Inc. Senior Independence Senior Independence Adult Day Services Senior Resource Connection Spotless Maintenance Systems The Visiting Nurse Association of Greater Cincinnati and Northern Kentucky Thermal-Shield Inc. TriHealth Lifeline Tri-State Maintenance U.T.S. (Universal Transportation Systems) V & N Services, Inc. VRI Wesley Community Services